FOR LEASE OFFICE 336 sf to 4735 sf





Water Tower Place

5900 Monona Dr Monona, Wisconsin 53716

Property Highlights

- Located in the heart of downtown Monona
- Exercise room included in lease
- Plenty of restaurants and amenities
- · Covered and outside parking
- 2 minutes off the Beltline

Property Description

Unique office building located in Monona WI. Public conference room use and exercise room included in lease. Single office and multi office suites available.

OFFERING SUMMARY			
Available SF	336 to 4735 SF		
Lease Rate	\$19.50 SF/yr (Gross)		
Lot Size	1.36 Acres		
Building Size	25,051 SF		

DEMOGRAPHICS			
Stats	Population Avg. HH Income		
1 Mile	8,083	\$65,121	
3 Miles	43,065	\$66,369	
5 Miles	138,718	\$59,972	

For more information

Steve Turner


O: 608 620 9411 steve.turner@greywp.com



FOR LEASE OFFICE







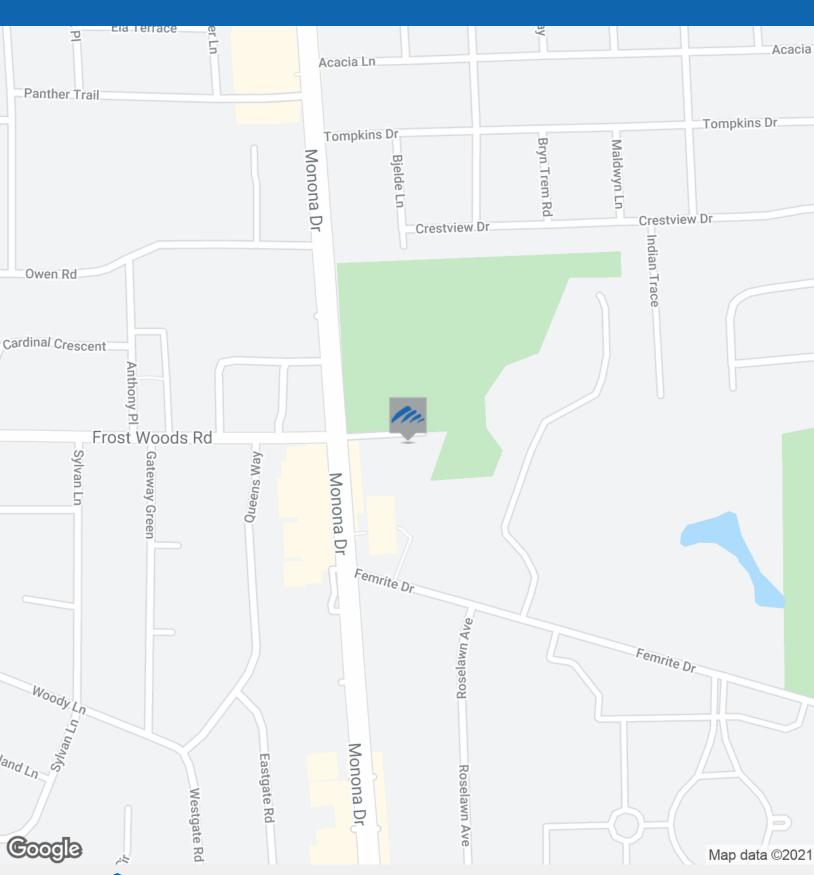




Steve Turner +1 608 620 9411 steve.turner@greywp.com

FOR LEASE OFFICE





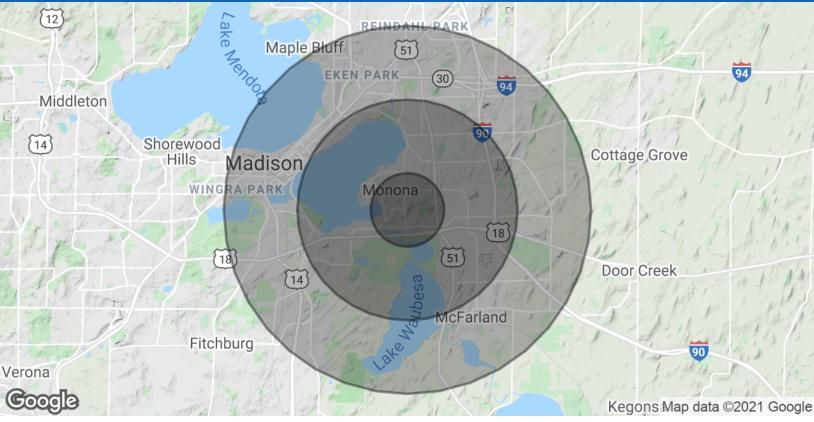
GREYWOLF

Steve Turner +1 608 620 9411 steve.turner@greywp.com

greywp.com

FOR LEASE OFFICE





8,083	43,065	138,718
		130,710
43.5	39.5	35.1
39.6	37.5	33.9
45.5	41.1	36.2
1 Mile	3 Miles	5 Miles
3,953	18,995	63,315
2.0	2.3	2.2
\$65,121	\$66,369	\$59,972
\$235,463	\$222,332	\$234,587
	39.6 45.5 1 Mile 3,953 2.0 \$65,121	39.6 37.5 45.5 41.1 1 Mile 3 Miles 3,953 18,995 2.0 2.3 \$65,121 \$66,369

 $^{^{}st}$ Demographic data derived from 2010 US Census

